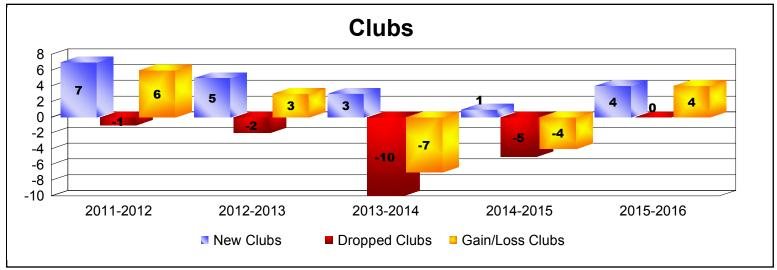
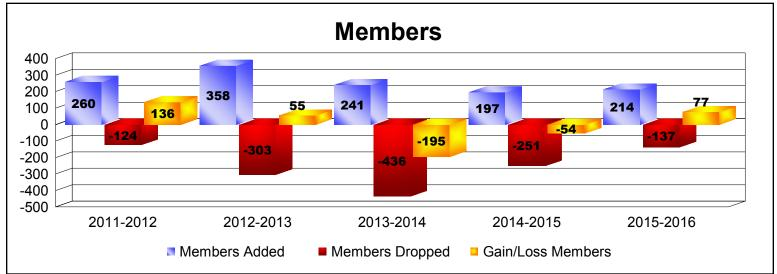
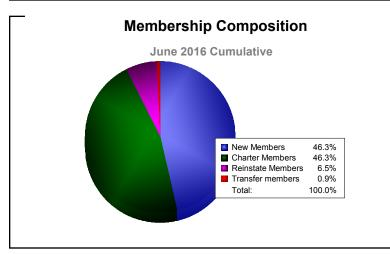
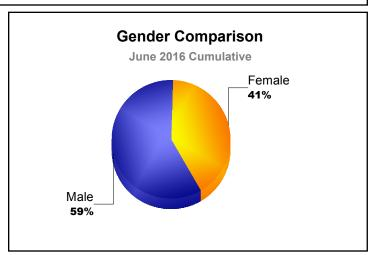
District 132 As of June 2016 Cumulative

Year	New Clubs	Dropped Clubs	Gain/ Loss Clubs	New Members	Charter Members	Reinstate Members	Transfer Members	Total Member Added	Total Members Dropped	Gain/ Loss Members
2011-2012	7	-1	6	82	156	22	0	260	-124	136
2012-2013	5	-2	3	138	126	93	1	358	-303	55
2013-2014	3	-10	-7	115	110	14	2	241	-436	-195
2014-2015	1	-5	-4	128	47	18	4	197	-251	-54
2015-2016	4	0	4	99	99	14	2	214	-137	77
Average	4	-4	0	112	108	32	2	254	-250	4









MBR0065 Page 1 of 1 9/15/2016 10:45:39AM